







## The Cambridgeshire Door Panel Collection

The CDP features a comprehensive selection of moulded door panel designs combining with a range of decorative glass that is both innovative and classically stylish which you will find both practical and aesthetically pleasing. This choice incorporates acrylic liquid lead, traditional hand-crafted lead, genuine glass bevels and the latest Crystal Resin technology.

Our products are carefully designed to compliment and enhance your property, and will maintain their good looks for many years to come.

Our door panels are manufactured from high quality PVCu which is flame retardant achieving a Class I rating for surface spread of flame. UV stability ensures the colour will be maintained despite exposure to the severest weather conditions and a high density core material provides excellent thermal and acoustic values.

Our products are subject to rigorous performance testing to ensure our consistent high quality standards are maintained and your assurance is guaranteed by a full ten year warranty.

All glazing complies with current building regulation requirements and includes toughened safety glass as standard. An obscure glass may be specified with all designs, which provide a level of obscurity within their individual design.

A range of high quality furniture may also be specified including letter plates, knockers, spy viewers and brass numerals to individualise your door.

All door panels are available in a choice of White, Mahogany, Light Oak or Rosewood finishes colour matched to your profile.













"Where quality isn't expensive... ...it's priceless"



Bluntisham Bevelled Blue Star



Bluntisham Diamante Bevelled Rose



Bluntisham Bevelled Royale



Bluntisham Bevelled Blue Rose



Our extensive range of authentic antique lead and bevelled glass designs will compliment any style of home.



Bluntisham Bevelled Mosaic



Colne Bevelled Clear Solar (2)







Colne Bevelled Blue Solar (2)

Colne Bevelled Red Quartet (2)



**Doddington Bevelled** Oyster Blue (2)



**Doddington Bevelled** Oyster Green (4)



**Doddington Bevelled** Oyster Red (6)



Earith **Bevelled Crystal** 



Earith Bevelled Emerald Dream



Earith **Bevelled Green Cluster** 



**Bevelled Marine** 



Earith Bevelled Purple Royale




Godmanchester Bevelled Marble Rose



Hemingford **Bevelled Monarch** 





**Kimbolton Bevelled** 



Aqua Dimante Bevel

Papworth

**Bevelled Blue Pillar** 

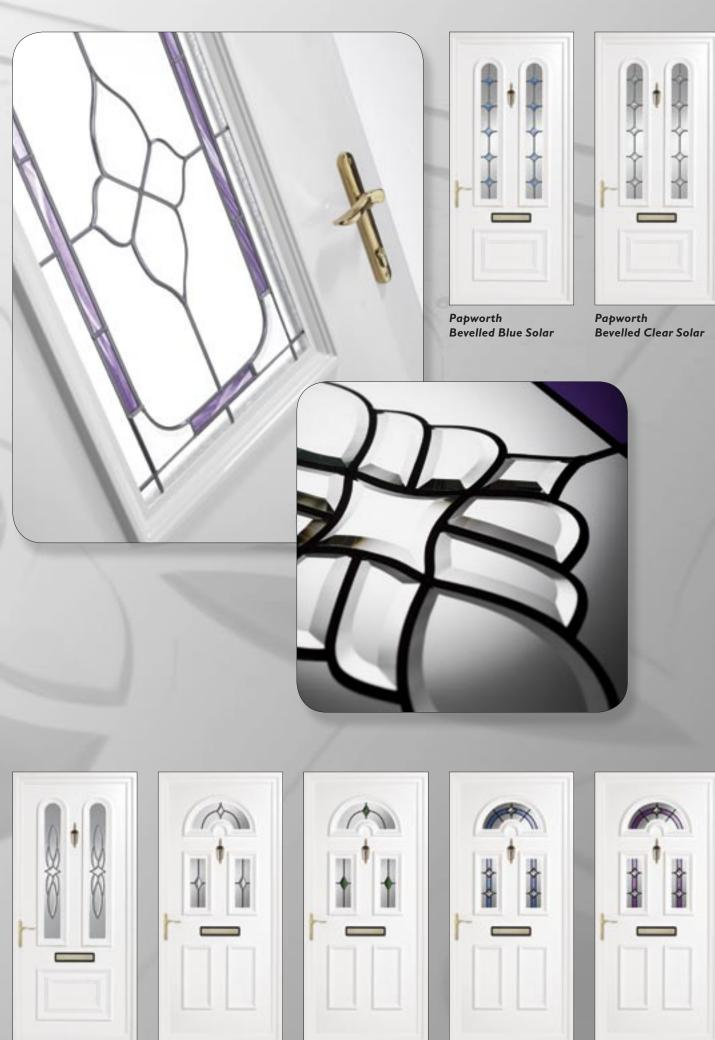


Papworth Bevelled **Blue Silhouette** 



**Kimbolton Bevelled** Clear Solar (8)

Rainbow Blue (8)



Papworth Bevelled Renaissance

Yelling Bevelled Clear (3) Yelling Bevelled Emerald (3)

Yelling Bevelled Rainbow Blue (3)





Yelling Bevelled Rainbow (3)



This exclusive range of door panels have inverted mouldings to replicate traditional timber doors. You have all the style and elegance of a timber style door without the maintenance issues associated.



Starlet (1)



Kings Bevelled Emerald (3)



with Purple Band (3)

Kings Bevelled Tri Solar

with Clear Band (3)



Trinity Bevelled Green Cluster

6







Queens Bevelled Oyster Blue (4)

Queens Bevelled Diamond (4)



Bevelled Purple Royale




Trinity Sandblasted Georgian Bar

Trinity Bevelled Red Star with Border





Trinity Sandblasted Winter Rose







Cameo Rose





Bluntisham Climbing Roses (2)




Bluntisham Zodiac

8

Bluntisham Amber

Bluntisham





- Jewel (2)
- Colne Climbing Roses (2)



Colne Mother of Pearl (2)



Colne Rambling Rose (2)



Ruby Diamonds (2)

Colne

Doddington Jewel (4)



Bouquet

Earith Single Rose



Earith Spring Poppy



Earith **Spring Violets** 



Earith Winter Rose



Earith with Yellow Rose House Number



Godmanchester



Hemingford Cameo Rose



Hemingford Winter Floral



March Falling Leaves



Needingworth Climbing Roses



Needingworth Regal



Pansy



Papworth Rosebud



Papworth Sapphire



Yelling Climbing Roses (3)



 Yelling Leaves with

House Number (1)



Yelling Parisian with House Number (1)

10





Bluntisham **RB2** Blue

Bluntisham RB2 Clear

Earith **RBI Black** 



Resin

Earith **RBI** Ruby Red



These extremely popular, modern and original designs come with a choice of coloured border. (Please note that for best effect of designs they have clear backing glass **only** as the obscure pattern is created in the resin design.)

Earith **RBI0** Blue



Earith **RBI5** Green



Hemingford **RB3** Clear



Hemingford RBII Red / Black



Papworth RB5 Clear



Papworth RB12 Green / Purple





Bluntisham CK6



Bluntisham CK7

Colne CK12 Bevelled

Colne CKI5



12

Colne GKII Earith CKI Be

Earith CKI Bevelled

Earith CK2 Papworth GK3 Bevelled

Papworth GK5 Bevelled



Bluntisham Sandblasted House Number



Colne Sandblasted Elite (2)



Colne Sandblasted Star (2)



Godmanchester Sandblasted Georgian



Hemingford Sandblasted Crystal





Needingworth Sandblasted Antique



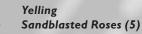




Papworth

Sandblasted Fern (2)

Papworth Sandblasted Filigree (2)

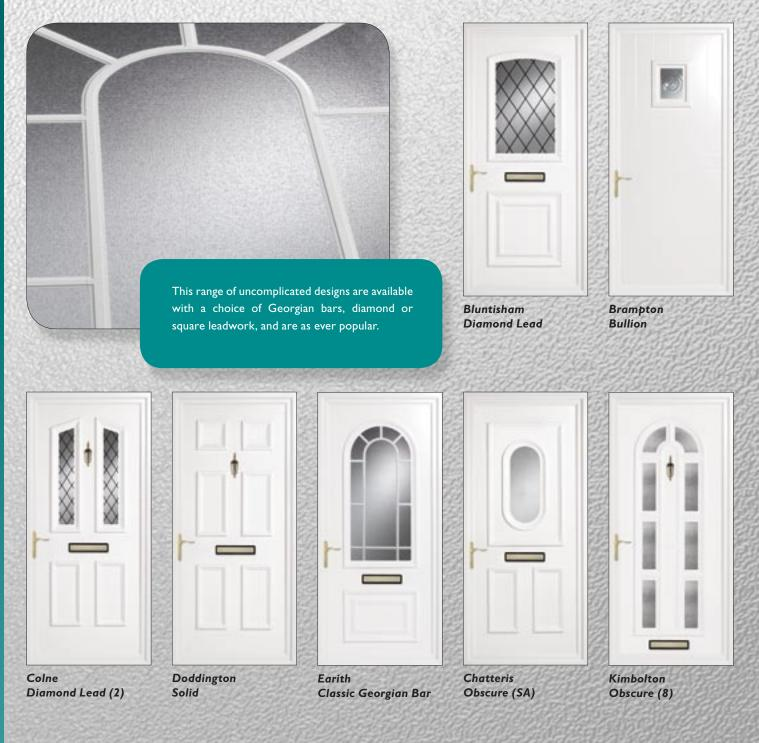




Sandblasted Spokes (1)



Yelling Sandblasted Starlet (5)





Diamond Lead (LA) **Diamond Lead** 

Queens Solid

Woodhurst Obscure (1)

Georgian Bar (1)

# Technica

#### **Furniture Options**

All products shown are available in gold, silver\*, white and black (chrome finish is available in letterplates and slimline urn knockers/spyholes only).



\* 4" & 6" Lions head knockers are available in gold and black only.

#### **Foiled Finishes**

Optional foiled finishes; grain runs vertically on doors and side panels, and horizontally on conservatory panels.







Light Oak

Please Note: Due to limitations of the printing process all colours shown in this brochure should be regarded as a guide only.





Papworth Bevelled Red Solar & Side Panels

Bluntisham Solid & Solid Side Panel

Kimbolton Bevelled Clear Solar & Side Panel



As a company we have a policy of continuously improving products in line with new material and manufacturing techniques. Information contained in this brochure is therefore subject to alteration without prior notice.



#### **Phoenix Door Panels Ltd**

West Newlands Industrial Estate Somersham Cambridgeshire PE28 3EB

Tel: 01487 740469 Fax: 01487 740475 Email: info@phoenixdoorpanels.co.uk

© 2007 Phoenix Door Panels Ltd

### www.phoenixdoorpanels.co.uk